

(d) Lateral

(e) Glove valve

C09-M-307/C09-MET-307

3251

BOARD DIPLOMA EXAMINATION, (C-09) MARCH/APRIL—2018 DME—THIRD SEMESTER EXAMINATION

MACHINE DRAWING

Time: 3 hours] [Total Marks: 60

PART—A 5×4=20

Instructions: (1) Answer all questions.
(2) Each question carries five marks.
(3) All dimensions are in mm.

1. Draw two views of gib headed key. 3+2=5

2. Draw two views of double riveted zig-zag lap joint. 3+2=5

(a) Plug
(b) 90° elbow
(c) Union

/**3251** 1 [Contd...

4. Draw the following weld symbols:

 $1 \times 5 = 5$

- (a) Single bevel-butt weld
- (b) Single U-butt weld
- (c) Single J-butt weld
- (d) Slot weld
- (e) Flat single V-butt weld

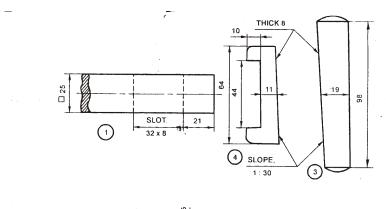
PART—B

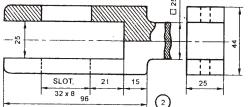
40

Instructions: (1) Answer any one question.

- (2) Priority should be given to the accuracy, neatness and dimensioning.
- (3) Assume appropriate dimensions if not given in part drawings.
- **5.** Study the given part drawings of cotter joint with gib. Assemble the parts and draw—
 - (a) half-sectional front view;
 - (b) left side view.

25+15=40





Parts list			
No.	Name	Mati	Qty
1	Rod end	MS	1
2	Fork end	мs	1
3	Cotter	FS	1
4	Gib	FS	1:

Fig. 1 COTTER JOINT WITH A GIB

/3251

2

[Contd...

- **6.** Study the parts of given protected flanged coupling. Assemble the parts and draw—
 - (a) half-sectional front view;
 - (b) left side view.

25+15=40

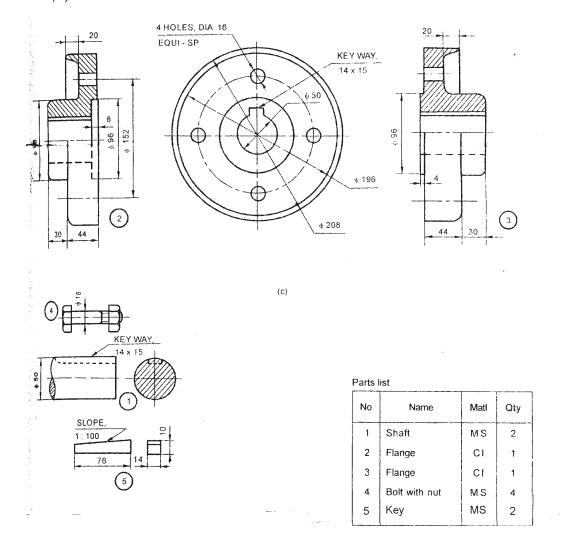


Fig.2 PROTECTED FLANGED COUPING

* * *

/3251 3 AA8(A)—PDF WWW.MANARESULTS.CO.IN