Code No: J8701/R16

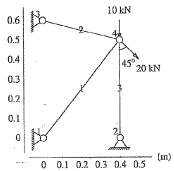
M. Tech. II Semester Regular Examinations, May-2017 FINITE ELEMENT METHOD

(Common to Structural Engineering (87) and Computer Aided Structural Engineering (35)

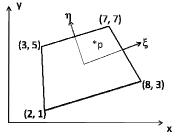
Time: 3 Hours

	Answer any FIVE Questions All Questions Carry Equal Marks	
1.	Using Rayleigh-Ritz method find the approximate displacement of uniform bar (EA	12 N

- constant) fixed at one end and subjected to a static point load at the other end. The bar is also subjected to a linearly varying axial load q(x)=cx, where c is a given constant. Compare the linear and quadratic solution.
- 2. Using minimum potential energy approach, derive the stiffness matrix and 12 M consistent load matrix
- 3. a Write the steps involved in FEM for a structural mechanics problems solution with 6M formulations
 - b Write the concept of FEM with example. Explain the Software's based on FEM. 6M
- 4. Find the nodal displacement and member forces for the truss shown in figure 12 M



- 5. a Define with neat sketch, Iso-parametric, Super-parametric and Sub-parametric elements 6M
 - b Determine the Cartesian coordinates of the point P(ξ =0.7, η =0.6) shown in figure 6M



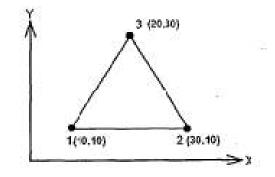
WWW.MANARESULTS.CO.IN

|""|"|"|"|

Max. Marks: 60

Code No: J8701/R16

- 6. A propped cantilever beam of length 10 m carries a concentrated load of 20kN at the centre 12 M of span. EI=48x10⁵N-m². Determine deflection under the load and shear force and bending moment at mid span.
- 7. Derive the shape function for three noded CST element and draw the variation of 12 M shape functions.
- A plate of dimensions 15cm x 6cm x 1cm is subjected to an axial pull of 15kN. Assuming a typical element is of dimensions as shown in figure. Find shape functions at point (15, 20).
 Determine the strain displacement matrix and constitutive matrix. E=200GPa, μ=0.3



2 of 2

WWW.MANARESULTS.CO.IN

|'''|'|''|''|||